
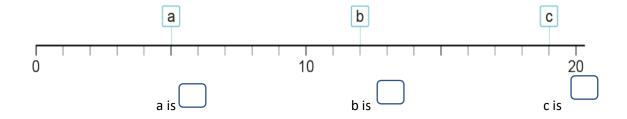
Date:

Post-assessment lesson: Numbers to 20

(1) Fill in the missing numbers.



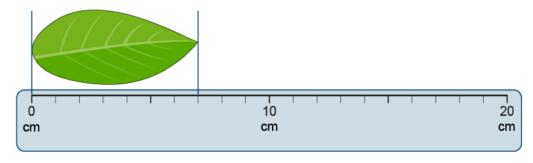
(2) What are the numbers marked a, b and c?

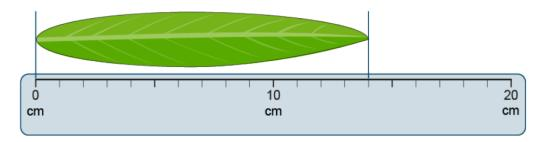


(3) **Estimate** the **value** of the missing number.



4. Mia measures 2 different leaves with a ruler. How long is each leaf?





(4) Put these numbers in order: smallest to largest.

Home Learning

Tuesday Task

Bonds to 20

Maths Home Learning

Wednesday Task

Fluency: Draw the numbers out using pictures (e.g. if the number is 12 draw I rod of ten and 2 ones or simply 12 circles)

| Number: | Picture to show number: |
|---------|-------------------------|
| 20 | |
| 23 | |
| 50 | |
| 40 | |
| 15 | |
| 25 | |

Maths Home Learning

Thursday Task

Fluency: Can you write the number in words and then draw a picture? Look at the example underneath.

| Number (2s 5s 10s) | Write the number in words |
|--------------------|---------------------------|
| | and draw a picture. |
| 20 | _ |
| | Twenty |
| 40 | |
| | |
| 25 | |
| 35 | |
| | |
| 50 | |
| | |
| 12 | |
| | |